Delivery address: Mackenrodtstraße 14 36039 Fulda, Germany

 Postal address:
 36035 Fulda, Germany

 Phone:
 +49 661 6003-0

 Fax:
 +49 661 6003-607

 Email:
 mail@jumo.net

 Internet:
 www.jumo.net

JUMO Instrument Co. Ltd.

JUMO House Temple Bank, Riverway Harlow, Essex CM 20 2DY, UK Phone: +44 1279 63 55 33 Fax: +44 1279 62 50 29

Internet: www.jumo.co.uk

sales@jumo.co.uk

JUMO Process Control, Inc. 6733 Myers Road East Syracuse, NY 13057, USA

Phone: +1 315 437 5866 Fax: +1 315 437 5860 Email: info.us@jumo.net Internet: www.jumousa.com



Data Sheet 409602

Page 1/8

JUMO flowTRANS DP R

Meter run R01 and orifice plate R02

Applications

 For the flow measurement of single-phase aggressive and non-aggressive gases, steam, and liquids

Email:

- In nominal widths up to DN 40 designed as a meter run R01
- In nominal widths as of DN 50 designed as a single-part orifice plate R02

Brief description

The flow measurement based on the differential pressure is universal and can be used in liquids, gases, and steams. The primary element JUMO flowTRANS DP R can be used in a wide range of nominal widths, temperatures, and pressures.

The differential pressure generated via the primary element (orifice plate) is measured using the differential pressure transmitter JUMO dTRANS p02 DELTA or JUMO dTRANS p20 DELTA and converted into a proportional flow signal.

The dimensioning of the primary element depends on the application that is acquired through a checklist. The measuring insert is designed as a standardized orifice plate.

Meter run R01

- Orifice plate with ring chamber tapping (carrier rings with replaceable measuring insert)
- Inlet and outlet sections correspond to default standards
- · Other design types are possible based on the operating conditions

Orifice plate R02

- · Orifice plate with single pressure tapping (carrier rings with integrated measuring insert)
- Compact design allows for the direct installation of the valve manifold and differential pressure transmitter on the orifice plate

Customer benefits

- Globally standardized measurement method according to ISO 5167 is defined, among other factors, by the dimensioning, the design type, and the installation conditions
- Sturdy design, no moving parts
 The service lives are long due to the solid design and the lack of moving parts
- The requirements of the standard on the orifice plate can be checked at any time
 Adaptable to the applications
 Material selection of the system can be adjusted to the application



JUMO flowTRANS DP R01



JUMO flowTRANS DP R02

Special features

Meter run R01

- Nominal pressure up to PN 40 (ASME CL300)
- Nominal width up to DN 40 (1.5")
- Minor influence of installation faults on the measuring accuracy of meter runs

Orifice plate R02

- Nominal pressure up to PN 400 (ASME CL2500)
- Nominal width up to DN 1000 (40")
- Single-part and low-cost design of the orifice plate
- Reduced installation costs due to the omission of differential pressure pipes

Delivery address: Mackenrodtstraße 14 36039 Fulda, Germany

Postal address: 36035 Fulda, Germany
Phone: +49 661 6003-0
Fax: +49 661 6003-607
Email: mail@jumo.net
Internet: www.jumo.net

JUMO Instrument Co. Ltd.

JUMO House Temple Bank, Riverway Harlow, Essex CM 20 2DY, UK Phone: +44 1279 63 55 33

Fax: +44 1279 62 50 29 Email: sales@jumo.co.uk Internet: www.jumo.co.uk JUMO Process Control, Inc.

6733 Myers Road

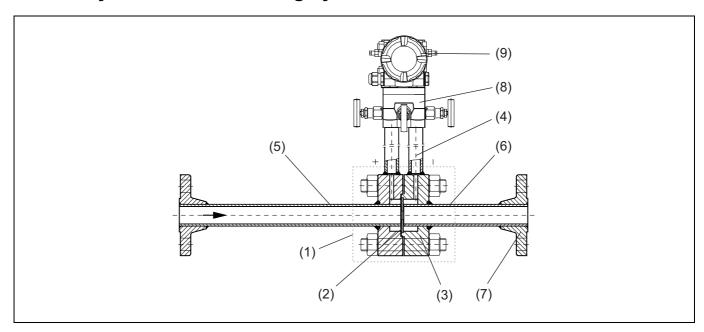
East Syracuse, NY 13057, USA Phone: +1 315 437 5866 Fax: +1 315 437 5860 Email: info.us@jumo.net Internet: www.jumousa.com



Data Sheet 409602

Page 2/8

Assembly of a flow measuring system



- (1) Orifice plate (primary element)
- (4) Pressure tapping
- (7) Pipe flange

- (2) Measuring insert
- (5) Inlet section
- (8) Valve manifold

- (3) Carrier ring
- (6) Outlet section
- (9) Differential pressure transmitter

Measuring principle

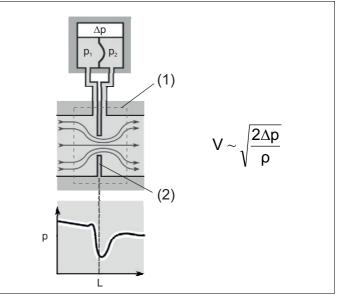
Differential pressure method with orifice plate

The differential pressure method involves the installation of an orifice plate into the pipe as a measuring insert. The orifice plate reduces the cross section of the pipe and causes a pipe flow constriction.

As a result of the reduction of the cross-section, the flow speed of the medium increases in line with the continuity equation and the static pressure decreases in line with the Bernoulli equation. These two relations can be linked with the volume flow.

To determine the volume flow, the static pressure is measured immediately before (p_1) and after (p_2) the orifice plate. The differential pressure $\Delta p = p_1 - p_2$ is calculated from this.

The generated differential pressure is measured with the JUMO dTRANS p02 DELTA or JUMO dTRANS p20 DELTA differential pressure transmitter and converted into a proportional flow signal.



- (1) Orifice plate (primary element)
- p Static pressure
- Δp Differential pressure
- (2) Measuring insert
- p₁ Pressure before the orifice plate
- L Pipe length
- p₂ Pressure after the orifice plate

Delivery address: Mackenrodtstraße 14 36039 Fulda, Germany

Postal address: 36035 Fulda, Germany
Phone: +49 661 6003-0
Fax: +49 661 6003-607
Email: mail@jumo.net
Internet: www.jumo.net

JUMO Instrument Co. Ltd.

JUMO House Temple Bank, Riverway Harlow, Essex CM 20 2DY, UK Phone: +44 1279 63 55 33

Fax: +44 1279 62 50 29 Email: sales@jumo.co.uk Internet: www.jumo.co.uk JUMO Process Control, Inc.

6733 Myers Road

East Syracuse, NY 13057, USA Phone: +1 315 437 5866 Fax: +1 315 437 5860 Email: info.us@jumo.net Internet: www.jumousa.com



Data Sheet 409602

Page 3/8

Technical data

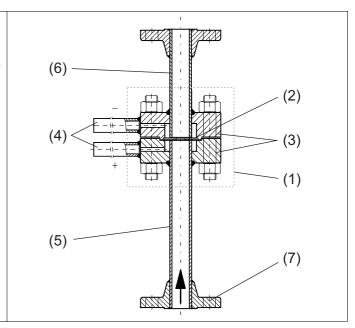
Design

Meter run R01 (to DN 40)

The meter run R01 with the orifice plate (carrier rings with replaceable measuring insert) is a primary element with ring chamber tapping.

The measuring insert is designed as a standardized orifice plate according to DIN EN ISO 5167-2 and in line with the respective operating conditions. Other forms of orifice plate are available upon request.

The meter runs are completely assembled and delivered ready-to-install.



- (1) Orifice plate (primary element)
 - Pressure tapping
- (4) Pressure tag(7) Pipe flange

- (2) Measuring insert
- (5) Inlet section

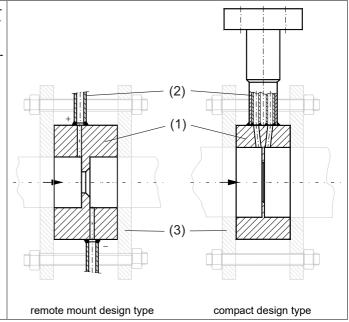
- (3) Carrier ring
- (6) Outlet section

Orifice plate R02 (from DN 50)

The single-part orifice plate (carrier rings with integrated measuring insert) is a primary element with single pressure tappings in a compact or remote mount design type.

The measuring insert cannot be exchanged and is designed as a standardized orifice plate according to DIN EN ISO 5167-2 and in line with the respective operating conditions. Other forms of orifice plate are available upon request.

The orifice plate is installed between the standardized pipe flanges.



(1) Orifice plate (primary element)

(2) Pressure tapping

(3) Standard flange

Delivery address: Mackenrodtstraße 14 36039 Fulda, Germany

Postal address: 36035 Fulda, Germany Phone: +49 661 6003-0 Fax: +49 661 6003-607 Email: mail@jumo.net Internet: www.jumo.net

JUMO Instrument Co. Ltd.

JUMO House Temple Bank, Riverway Harlow, Essex CM 20 2DY, UK Phone: +44 1279 63 55 33 Fax: +44 1279 62 50 29 Email: sales@jumo.co.uk

Internet: www.jumo.co.uk

JUMO Process Control, Inc.

6733 Myers Road East Syracuse, NY 13057, USA Phone: +1 315 437 5866

Phone: +1 315 437 5866
Fax: +1 315 437 5860
Email: info.us@jumo.net
Internet: www.jumousa.com



Data Sheet 409602

Page 4/8

Measuring insert (standard orifice plate)

It has proven to be practical to only use certain forms of orifice plates that allow the volume flow to be measured very precisely under suitable conditions.

The essential benefit of using orifice plates standardized according to DIN EN ISO 5167-2 is that all devices can be used considering all manufacturing and installation regulations without them having to be calibrated beforehand.

Pressure tappings and standard flanges

Pressure tapping	Smooth sockets for screw connections		
(typical design length approx. 100 mm)	Welded socket		
	Threaded socket		
	Socket with flanges		
	According to DIN EN 61518 (compact)		
Standard flange, meter run R01, sealing surface of orifice plate R02		Smooth (form B1 and B2)	
	According to DIN EN 1092-1	Groove (form D)	
		Return (form E)	
	According to DIN 2696	Lens	
		Smooth (RF and SF)	
	According to ASME B16.5	Groove (small/large)	
		Return (small/large)	
		RTJ groove	
	Customer-specific flange standards (JIS, BS, etc.) also possible		

Mechanical features

Nominal width

Meter run R01	DN 10 to DN 40 (3/8 to 1.5")
Orifice plate R02	DN 50 to DN 1000 (2 to 40")

Nominal pressure

Meter run R01	PN 6 to PN 40 (ASME CL150 to CL300)
Orifice plate R02	To PN 400 (ASME CL2500)

Materials

The materials are categorically selected based on the medium, pressure, and temperature.

Component	Standard material	
Meter run R01		
Measuring insert (standardized orifice plate)	Stainless steel AISI 316 L (1.4404)	
Carrier ring	Structural steel or stainless steel AISI 316 L (1.4404)	
Inlet and outlet section	Structural steel or stainless steel AISI 316 L (1.4404)	
Orifice plate R02		
Measuring insert (standardized orifice plate)	Stainless steel AISI 316 L (1.4404)	
Carrier ring	Structural steel or stainless steel AISI 316 L (1.4404)	
Pressure tapping	Such as a carrier ring or a suitably adequate pipe material	

Delivery address: Mackenrodtstraße 14 36039 Fulda, Germany

36039 Fulda, Germany
Postal address: 36035 Fulda, Germany
Phone: +49 661 6003-0
Fax: +49 661 6003-607
Email: mail@jumo.net
Internet: www.jumo.net

JUMO Instrument Co. Ltd.

JUMO House Temple Bank, Riverway Harlow, Essex CM 20 2DY, UK Phone: +44 1279 63 55 33 Fax: +44 1279 62 50 29

Internet: www.jumo.co.uk

sales@jumo.co.uk

Email:

East Syracuse, NY 13057, USA Phone: +1 315 437 5866 Fax: +1 315 437 5860 Email: info.us@jumo.net Internet: www.jumousa.com

JUMO Process Control, Inc.

6733 Myers Road



Data Sheet 409602

Page 5/8

Environmental influences

Measurement uncertainty

Meter run R01	~0.5 to 1.5 % of the flow coefficient C, depending on the application
Orifice plate R02	~0.5 to 1.2 % of the flow coefficient C, depending on the application

Pressure loss

Depending on the flow ratio β (d/D), around 30 to 80 % of the differential pressure.

Calibration

Meter run R01 can be calibrated by empirically determining the flow coefficient "C" on the test bed for particularly stringent requirements.

Quality assurance

The manufacturing and testing is conducted according to the pertinent directives such as AD data sheets, EN 13480, ASME regulations (without a stamp) or customer specifications.

Acceptance test certificates according to EN 10204 3.1 and 3.2 special acceptance certificates are available upon request.

Delivery address: Mackenrodtstraße 14 36039 Fulda, Germany

Postal address: 36035 Fulda, Germany
Phone: +49 661 6003-0
Fax: +49 661 6003-607
Email: mail@jumo.net
Internet: www.jumo.net

JUMO Instrument Co. Ltd.

JUMO House Temple Bank, Riverway Harlow, Essex CM 20 2DY, UK Phone: +44 1279 63 55 33

Fax: +44 1279 62 50 29 Email: sales@jumo.co.uk Internet: www.jumo.co.uk

JUMO Process Control, Inc.

6733 Myers Road East Syracuse, NY 13057, USA

Phone: +1 315 437 5866
Fax: +1 315 437 5860
Email: info.us@jumo.net
Internet: www.jumousa.com



Data Sheet 409602

Page 6/8

Dimensions

Meter run R01

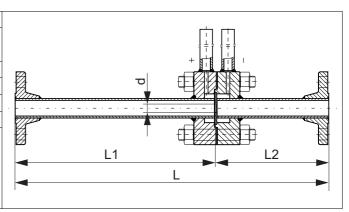
Inlet section L1, outlet section L2							
DN	10	15	20	25	32	40	
	3/8"	1/2"	3/4"	1"	1 1/4"	1 1/2"	
L ^a	400	550	700	900	1100	1300	
L1	230	380	500	650	800	1000	
L2	170	170	200	250	300	300	

Other insertion lengths are possible.

Orifice plate diameter d

It is carefully dimensioned from the specified data while considering the corresponding latest standards as well as regulations and then documented in the calculation sheet.

The calculation sheet is part of the scope of delivery.



Orifice plate R02

Insertion length L

65 mm, 40 mm, 25 mm (special lengths possible)

Orifice plate diameter d

It is carefully dimensioned from the specified data while considering the corresponding latest standards as well as regulations and then documented in the calculation sheet.

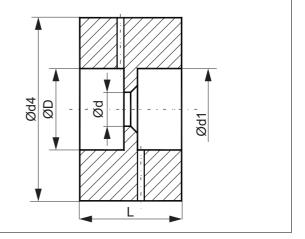
The calculation sheet is part of the scope of delivery.

Inner diameter of the carrier ring d1

The inner diameter **d1** is manufactured larger than the measured pipe inner diameter **D** according to the specifications of ISO 5167-2 point 5.2.3.6. This ensures that the carrier rings do not protrude into the pipe.

Outer diameter d4

The outer diameter **d4** is adjusted to the utilized standard flanges.



a According to DIN 19205

Delivery address: Mackenrodtstraße 14 36039 Fulda, Germany Postal address: 36035 Fulda, Germany

Phone: +49 661 6003-0
Fax: +49 661 6003-0
Email: mail@jumo.net
Internet: www.jumo.net

JUMO Instrument Co. Ltd.

JUMO House Temple Bank, Riverway Harlow, Essex CM 20 2DY, UK Phone: +44 1279 63 55 33 Fax: +44 1279 62 50 29

Email: sales@jumo.co.uk Internet: www.jumo.co.uk JUMO Process Control, Inc.

6733 Myers Road

East Syracuse, NY 13057, USA Phone: +1 315 437 5866 Fax: +1 315 437 5860 Email: info.us@jumo.net Internet: www.jumousa.com



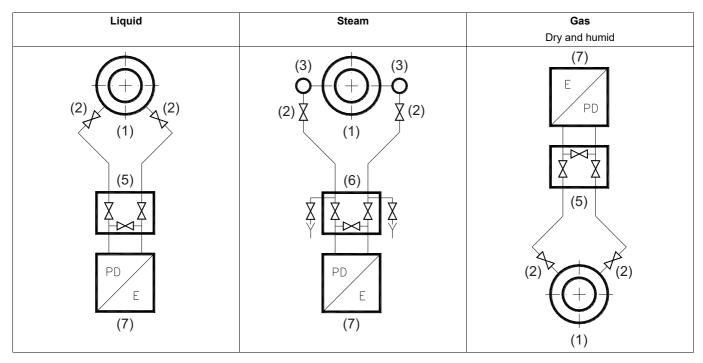
Data Sheet 409602

Page 7/8

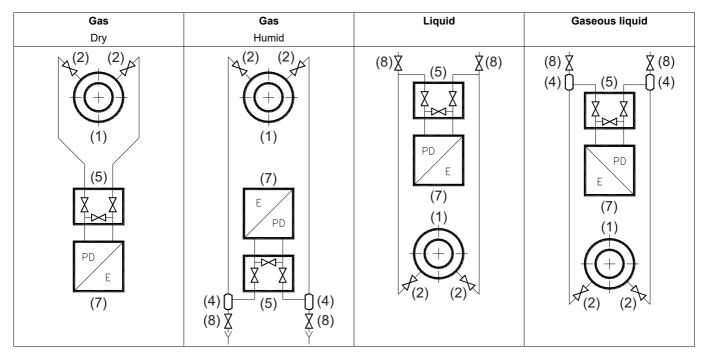
Mounting

Principal arrangement of primary elements according to DIN 19216

Recommended arrangement



Other possible arrangements



- (1) Primary element
- (4) Drainage/ventilation traps
- (7) Transmitter/measuring device
- (2) Orifice plate shut-off valves
- (5) 3-valve manifold
- (8) Vent valve

- (3) Condensate traps
- (6) 5-valve manifold

Delivery address: Mackenrodtstraße 14

36039 Fulda, Germany
Postal address: 36035 Fulda, Germany
Phone: +49 661 6003-0
Fax: +49 661 6003-607
Email: mail@jumo.net
Internet: www.jumo.net

JUMO Instrument Co. Ltd.

JUMO House Temple Bank, Riverway Harlow, Essex CM 20 2DY, UK Phone: +44 1279 63 55 33

Fax: +44 1279 62 50 29 Email: sales@jumo.co.uk Internet: www.jumo.co.uk JUMO Process Control, Inc.

6733 Myers Road

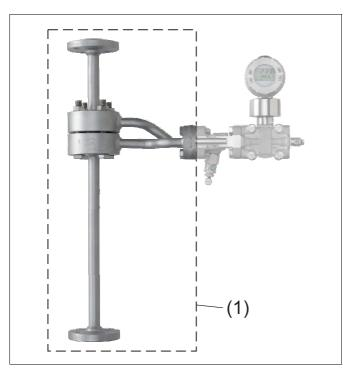
East Syracuse, NY 13057, USA Phone: +1 315 437 5866 Fax: +1 315 437 5860 Email: info.us@jumo.net Internet: www.jumousa.com

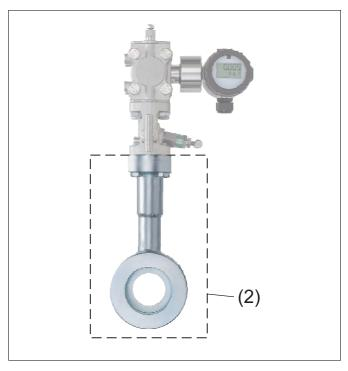


Data Sheet 409602

Page 8/8

Scope of delivery





(1) JUMO flowTRANS DP R01 (meter run)

(2) JUMO flowTRANS DP R02 (orifice plate)

Accessories

The differential pressure transmitter JUMO dTRANS p02 DELTA or JUMO dTRANS p20 DELTA supplements the meter run JUMO flowTRANS DP R01 or the orifice plate JUMO flowTRANS DP R02 to create a flow measuring system.

Also deliverable:

- Pipe flanges
- Screws and seals for the installation
- Shut-off valves
- · Condensate traps
- Drainage or ventilation traps
- Valve manifolds
- Installation accessories