Postal address: Phone: Fax: Email: Internet<sup>.</sup>

Delivery address: Mackenrodtstraße 14 36039 Fulda, Germany 36035 Fulda, Germany +49 661 6003-0 +49 661 6003-607 mail@jumo.net www.jumo.net

JUMO Instrument Co. Ltd. JUMO House Temple Bank, Riverway Harlow, Essex, CM20 2DY, UK +44 1279 63 55 33 Phone: +44 1279 62 50 29 Fax: Email: sales@jumo.co.uk Internet: www.jumo.co.uk

JUMO Process Control, Inc. 6724 Joy Road East Syracuse, NY 13057, USA Phone: +1 315 437 5866 +1 315 437 5860 Fax: Email: info.us@jumo.net Internet: www.jumousa.com



Data Sheet 404392

# JUMO MAERA S28

## Level probe

## Applications

Level and filling level measurement in<sup>1</sup>

- Water and sewage water management
- Hydroelectric power stations
- Well and surface water

## Brief description

The JUMO MAERA S28 level probe is used for the continuous hydrostatic level measurement of liquids. Filling heights between 2.50 mWS and 100 mWS (water column) can be achieved in ventilated tanks.

When the level probe is immersed into a liquid, a liquid column emerges above the probe. The liquid column increases as the probe is immersed deeper into the liquid and creates a hydrostatic pressure on the measuring system by the force of its weight. The measured pressure is transmitted as a standard signal. The signal is linearly proportional to the rising liquid column.

The surrounding pressure is realized using a special cable with an integrated pressure equalization hose. Any variations in air pressure are therefore automatically compensated for and the surrounding pressure is taken into account. The installation can be performed in both indoor and outdoor areas.

The level probe is equipped as standard with an integrated overvoltage protection, which protects the level probe against damage in the event of lightning strikes in surrounding water. With regard to the temperature-dependent density of a liquid, the medium temperature can be recorded with an integrated temperature sensor Pt100 during level measurement. This temperature value can then be used to compensate.

The level probe is approved for use in drinking water.

Further information on our level probes from the JUMO MAERA series can be found in the brochure "Limit Level Measurement and Level Measurement" in the documentation.

## Customer benefits

Process-reliable

The core of the level probe is a piezoresistive measuring cell, which features high overload resistance, and is particularly stable in the long term, reliable, and temperature-resistant. An integrated overvoltage protection prevents the effects of lightning that could lead to destruction of the level probe, thereby offering maximum process reliability. A reverse-polarity protection mechanism protects the measuring instrument against damage, ensuring maximum safety during startup.

Versatile

The simultaneous measurement of level and temperature may be optionally achieved with a Pt100 temperature sensor. Costs are minimized as a result of very simple installation and startup. An optimized variant of the level probe is available for use in "deep wells".

These recommendations are based on many years of experience; however, in individual cases they may not be fully applicable. We would be happy to provide further information, including regarding additional applications.

## Approvals and approval marks (see technical data)





Type 404392/... with process connection 658

## Special features

- Measuring ranges: 0.25 bar to 10 bar (2.5 to 100 mWS)
- Medium temperature: 0 °C to 50 °C
- Piezoresistive silicon sensor
- Accuracy: 0.3% MSP<sup>2</sup> (linearity)
- Excellent long-term stability
- High overload resistance

•

- Integrated overvoltage protection
- Reverse-polarity protection mechanism Optionally available with integrated tem-
- perature sensor Pt100
- Suitable for indoor and outdoor installations

2 MSP = measuring span

Postal address: Phone: Fax: Email: Internet:

Delivery address: Mackenrodtstraße 14 36039 Fulda, Germany 36035 Fulda, Germany +49 661 6003-0 +49 661 6003-607 mail@jumo.net www.jumo.net

JUMO Instrument Co. Ltd. JUMO House Temple Bank, Riverway Harlow, Essex, CM20 2DY, UK Phone: +44 1279 63 55 33 Fax: +44 1279 62 50 29 Email: sales@jumo.co.uk Internet: www.jumo.co.uk

JUMO Process Control, Inc. 6724 Joy Road East Syracuse, NY 13057, USA Phone: +1 315 437 5866 Fax: +1 315 437 5860 Email: info.us@jumo.net Internet: www.jumousa.com



Data Sheet 404392

Page 2/10

## **Technical data**

### **General Information**

Reference conditions	DIN 16086 and DIN EN 60770
Measuring principle	Piezoresistive sensor with stainless steel separating membrane
Pressure transfer means	Synthetic oil
Admissible load changes	> 10 million, 0 to 100 % measuring range
Mounting position	Vertical/hanging from the cable

### Measuring range and accuracy

Measuring range	Linearity <sup>a</sup>	Accuracy	at	Long-term	Overload	Burst	
		20 °C <sup>c</sup>	0 to 50 °C <sup>d</sup>	stability <sup>b</sup>	capability	pressure	
bar	% MSP <sup>e</sup> % MSP		% MSP	% MSP per year	bar	bar	
0 to 0.25 bar relative pressure	0.3	0.5	1.6	≤ 0.2	0.75	1	
0 to 0.4 bar relative pressure	0.3	0.5	1.6		1.2	1.6	
0 to 0.6 bar relative pressure	0.3	0.5	1.3		1.8	2.4	
0 to 1 bar relative pressure	0.3	0.5	1.1		3	4	
0 to 1.6 bar relative pressure	0.3	0.5	1.1		4.8	6.4	
0 to 2.5 bar relative pressure	0.3	0.5	1.1		7.5	10	
0 to 4 bar relative pressure	0.2	0.3	0.8		12	16	
0 to 6 bar relative pressure	0.2	0.3	0.8		18	24	
0 to 10 bar relative pressure	0.2	0.3	0.8		30	40	

Linearity according to limit point setting b

Reference conditions EN 61298-1

с Includes: linearity, hysteresis, repeatability, deviation of measuring range initial value and measuring range end value

d Includes: linearity, hysteresis, repeatability, deviation of measuring range initial value and measuring range end value, thermal effect on measuring range start and measuring span

<sup>e</sup> MSP = measuring span

## Output

Analog output	
Current	4 to 20 mA, two-wire
Step response T <sub>90</sub>	≤ 10 ms
Burden	
Current	$R_{L} \le (U_{B} - 10 \text{ V}) \div 0.02 \text{ A} (\Omega)$

## **Electrical data**

Voltage supply U <sub>B</sub> <sup>a</sup>	DC 10 V to 30 V
Nominal voltage	DC 24 V
Reverse voltage protection	Yes
Max. current consumption	30 mA
Electrical circuit	SELV
Requirements	The device must be equipped with an electrical circuit that meets the requirements of EN 61010-1 with regard to "Limited-energy circuits".

а Residual ripple: the voltage peaks must not exceed or fall below the specified voltage supply values!

 Delivery address:
 Mackenrodtstraße 14 36039 Fulda, Germany

 Postal address:
 36035 Fulda, Germany

 Phone:
 +49 661 6003-0

 Fax:
 +49 661 6003-607

 Email:
 mail@jumo.net

 Internet:
 www.jumo.net

 JUMO Instrument Co. Ltd. JUMO House Temple Bank, Riverway Harlow, Essex, CM20 2DY, UK Phone: +44 1279 63 55 33 Fax: +44 1279 62 50 29 Email: sales@jumo.co.uk Internet: www.jumo.co.uk JUMO Process Control, Inc. 6724 Joy Road East Syracuse, NY 13057, USA Phone: +1 315 437 5866 Fax: +1 315 437 5860 Email: info.us@jumo.net Internet: www.jumousa.com



Data Sheet 404392

Page 3/10

## **Electrical connection**

#### for level probe (basic type 404392/000)

6-core, shielded cable with integrated pressure compensation hose, AWG 24 with ferrules

Outer diameter	Approx. 8.4 mm						
Conductor cross section	0.25 mm <sup>2</sup>						
Bending radius							
Moving	160 mm						
Fixed	120 mm						
	It is vital to take into account that if the protective hose is kinked or pinched, this will prevent am- bient pressure compensation.						
Tensile force	Up to 400 N						
Admissible medium temperatures	-40 to +70 °C (depending on the medium)						

#### for level probe in the deep well version (basic type 404392/025)

2-core cable without pressure compensation with ferrules

Outer diameter	Approx. 8.3 mm
Conductor cross section	1 mm <sup>2</sup>
Bending radius	
Moving	40 mm
Fixed	30 mm
Tensile force	Up to 400 N
Admissible medium temperatures	-40 to +60 °C

### **Mechanical features**

Ensure the medium durability of the materials!

Materials	
Process connection	Stainless steel 316 Ti
Measuring membrane	Stainless steel 316 L
Case	Stainless steel 316 Ti
Seals	FPM, EPDM
Outer sheath	Basic type 404392/000: PE (black), PUR (pepple gray), FEP (black)
	Basic type 404392/025: EPR (blue)
Pressure compensation hose	Basic type 404392/000: PA
Weight	400 g (without cable) plus 1500 g for process connection with mounted protective cage (without cable)
PE cable	Approx. 63 g/m, 115 g/m with additional temperature sensor (extra code 007)
PUR cable	Approx. 115 g/m
FEP cable	Approx. 90 g/m
EPR cable	Approx. 92 g/m
UV resistance	
PE, PUR cable	According to VDE 0207, test method EN 60811 part 2-1, section 8
FEP cable	According to DIN ISO 4892-2
Diameter	25 mm

Fax: Email: Internet:

Delivery address: Mackenrodtstraße 14 36039 Fulda, Germany Postal address: 36035 Fulda, Germany Phone: +49 661 6003-0 +49 661 6003-607 mail@jumo.net www.jumo.net

JUMO Instrument Co. Ltd. JUMO House Temple Bank, Riverway Harlow, Essex, CM20 2DY, UK Phone: +44 1279 63 55 33 Fax: +44 1279 62 50 29 Email: sales@jumo.co.uk Internet: www.jumo.co.uk

JUMO Process Control, Inc. 6724 Joy Road East Syracuse, NY 13057, USA Phone: +1 315 437 5866 Fax: +1 315 437 5860 Email: info.us@jumo.net Internet: www.jumousa.com



Data Sheet 404392

Page 4/10

## **Environmental influences**

Admissible temperatures	
Medium, environment	0 to 50 °C
	The device must <b>not</b> freeze in the medium! A restriction may be required depending on the medium.
Storage	-20 to +80 °C, dry
Electromagnetic compatibility (EC)	
Interference emission	Class B <sup>a</sup> , according to EN 61326-2-3
Interference immunity	Industrial requirements, according to EN 61326-1
Overvoltage protection	Integrated overvoltage protection according to 61000-4-5
Rated leakage current	1 kA
Protection type	IP68, according to EN 60529, submersible to 100 m

<sup>a</sup> The product is suitable for industrial use as well as for households and small businesses.

## Approvals and approval marks

ACS	
Testing agency	Eurofins Expertises Environnementales
Certificates/certification numbers	22 ACC NY 044
Inspection basis	DGS/SD7A 2002 n° 571
Valid for	Extra code 881
EAC	
Testing agency	«Промтехконтроль»
Certificates/certification numbers	ЕАЭС N RU Д-DE.PA01.B.80830/21
Inspection basis	TR TS 020/2011
Valid for	Туре 404392

Postal address: Phone: Fax: Email: Internet:

Delivery address: Mackenrodtstraße 14 36039 Fulda, Germany 36035 Fulda, Germany +49 661 6003-0 +49 661 6003-607 mail@jumo.net www.jumo.net

JUMO Instrument Co. Ltd. JUMO House Temple Bank, Riverway Harlow, Essex, CM20 2DY, UK Phone: +44 1279 63 55 33 Fax: +44 1279 62 50 29 Email: sales@jumo.co.uk Internet: www.jumo.co.uk

JUMO Process Control, Inc. 6724 Joy Road East Syracuse, NY 13057, USA Phone: +1 315 437 5866 Fax: +1 315 437 5860 Email: info.us@jumo.net Internet: www.jumousa.com

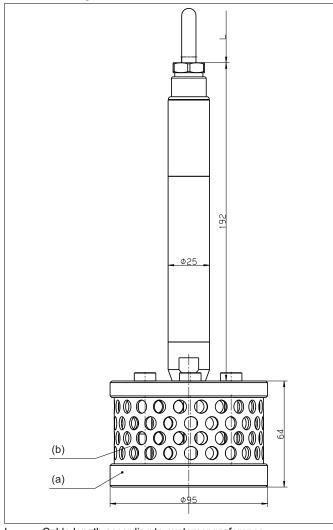


Data Sheet 404392

Page 5/10

## **Dimensions**

#### With mounted cage



Cable length according to customer preference L

(a) Protective cage

(b) Perforated metal grid Ø 8 mm

The stainless steel version with mounted protective cage is designed for difficult level measurements where sludge, turbulence or currents may be present (e.g. pumping stations, wastewater lifting stations).

The additional weight reduces effects on the output signal with strongly moving media.

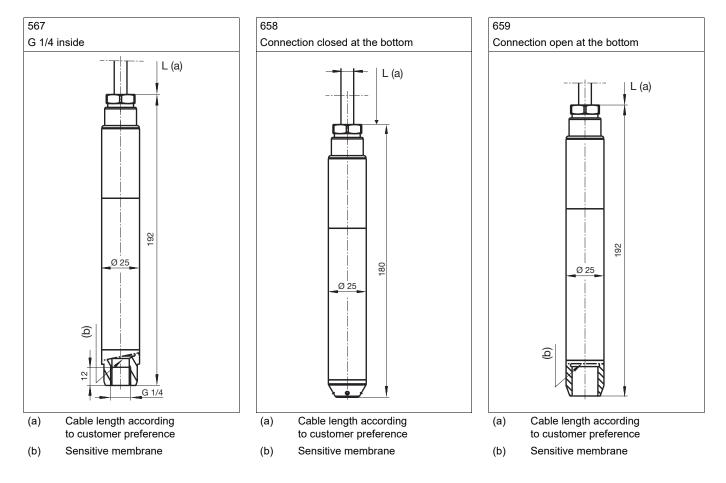
Delivery address: Mackenrodtstraße 14 36039 Fulda, Germany Postal address: 36035 Fulda, Germany Phone: +49 661 6003-0 Fax: +49 661 6003-607 Email: mail@jumo.net Internet: www.jumo.net JUMO Instrument Co. Ltd. JUMO House Temple Bank, Riverway Harlow, Essex, CM20 2DY, UK Phone: +44 1279 63 55 33 Fax: +44 1279 62 50 29 Email: sales@jumo.co.uk Internet: www.jumo.co.uk JUMO Process Control, Inc. 6724 Joy Road East Syracuse, NY 13057, USA Phone: +1 315 437 5866 Fax: +1 315 437 5860 Email: info.us@jumo.net Internet: www.jumousa.com



Data Sheet 404392

Page 6/10

## **Process connection**



Fax:

Delivery address: Mackenrodtstraße 14 36039 Fulda, Germany 36035 Fulda, Germany +49 661 6003-0 Postal address: Phone: +49 661 6003-607 Email: mail@jumo.net Internet: www.jumo.net

JUMO Instrument Co. Ltd. JUMO House Temple Bank, Riverway Harlow, Essex, CM20 2DY, UK Phone: +44 1279 63 55 33 Fax: +44 1279 62 50 29 Email: sales@jumo.co.uk Internet: www.jumo.co.uk

JUMO Process Control, Inc. 6724 Joy Road East Syracuse, NY 13057, USA Phone: +1 315 437 5866 Fax: +1 315 437 5860 Email: info.us@jumo.net

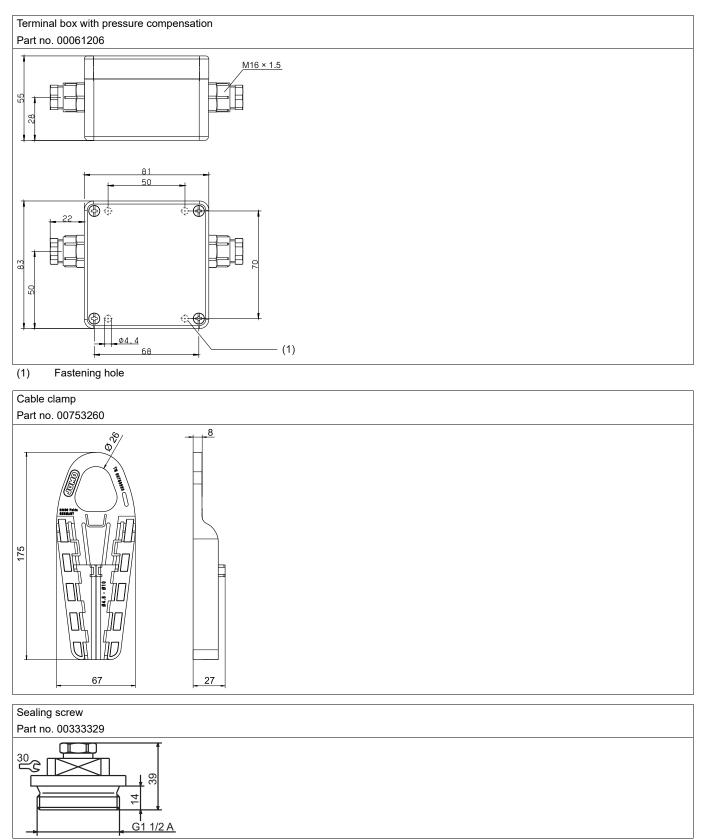
Internet: www.jumousa.com



Data Sheet 404392

Page 7/10

## Accessories



Delivery address:Mackenrodtstraße 14<br/>36039 Fulda, GermanyPostal address:36035 Fulda, GermanyPhone:+49 661 6003-0Fax:+49 661 6003-607Email:mail@jumo.netInternet:www.jumo.net

JUMO Instrument Co. Ltd. JUMO House Temple Bank, Riverway Harlow, Essex, CM20 2DY, UK Phone: +44 1279 63 55 33 Fax: +44 1279 62 50 29 Email: sales@jumo.co.uk Internet: www.jumo.co.uk JUMO Process Control, Inc. 6724 Joy Road East Syracuse, NY 13057, USA Phone: +1 315 437 5866 Fax: +1 315 437 5860 Email: info.us@jumo.net Internet: www.jumousa.com



Data Sheet 404392

Page 8/10

## **Connection diagram**

The connection diagram in the data sheet provides information on product selection.

For the electrical connection, only use the installation instructions or the operating manual.

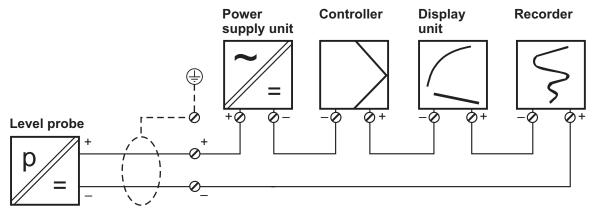
Connection		Terminal assignment
		Cable <sup>a</sup>
4 to 20 mA, two-wire (with basic type 404392/000)		
Voltage supply DC 10 to 30 V	U <sub>B</sub> /S+ <sup>b</sup> 0 V/S-	White
Rated voltage supply DC 24 V	0 0/3-	Gray
Shielding		1
Caution: Ground the device!		Black
Ground all connected devices (such as pumps and valves) to the same potential!		
4 to 20 mA, two-wire (with basic type 404392/025)		
Voltage supply DC 10 to 30 V	U <sub>B</sub> /S+ <sup>b</sup>	Brown
Rated voltage supply DC 24 V	0 V/S-	Blue
Integrated temperature probe (with basic type extension 007)		
pk bn gn ye		Pink (pk) Brown (bn) Green (gn) Yellow (ye)

<sup>a</sup> For cable specifications, see installation instructions B 401015.4, chapter 6 "Installation and mounting".

<sup>b</sup> The voltage peaks must not exceed or fall below the specified voltage supply values!

#### **Connection example**

Current output



Postal address: Phone: Fax: Email: Internet:

Delivery address: Mackenrodtstraße 14 36039 Fulda, Germany 36035 Fulda, Germany +49 661 6003-0 +49 661 6003-607 mail@jumo.net www.jumo.net

JUMO Instrument Co. Ltd. JUMO House Temple Bank, Riverway Harlow, Essex, CM20 2DY, UK Phone: +44 1279 63 55 33 Fax: +44 1279 62 50 29 Email: sales@jumo.co.uk Internet: www.jumo.co.uk

JUMO Process Control, Inc. 6724 Joy Road East Syracuse, NY 13057, USA Phone: +1 315 437 5866 Fax: +1 315 437 5860 Fax: Email: info.us@jumo.net Internet: www.jumousa.com



Data Sheet 404392

Page 9/10

## **Order details**

	(1)	Basic type
404392/000		JUMO MAERA S28 – Level probe
404392/025		JUMO MAERA S28 – Level probe, deep well version <sup>a</sup>
	(2)	Input
451		0 to 0.25 bar relative pressure
452		0 to 0.4 bar relative pressure
453		0 to 0.6 bar relative pressure
454		0 to 1 bar relative pressure
455		0 to 1.6 bar relative pressure
456		0 to 2.5 bar relative pressure
457		0 to 4 bar sealed gauge
458		0 to 6 bar sealed gauge
459		0 to 10 bar sealed gauge
999		Special measuring range for relative pressure
	(3)	Output
405		4 to 20 mA, two-wire
	(4)	Process connection
567		G 1/4" inside
658		Connection closed at the bottom
659		Connection open at the bottom
759		Mounted protective cage Ø 95 mm
	(5)	Process connection material
20		CrNi (stainless steel)
	(6)	Electrical connection
14		PUR cable, pepple gray, shielded, UV-resistant
15		PE-LD cable, black, shielded, UV-resistant
25		FEP cable, black, shielded, UV-resistant
26		Submersible motor cable, EPR cable, blue
	(7)	Cable length of the connecting cable
005		5 m
010		10 m
100		100 m
	(8)	Extra codes
000		None
007		Integrated temperature probe Pt100
593		Cutting ring fitting (preparation for protection tube)
631		Improved moisture and vibration protection
881		Drinking water approval <sup>b</sup>
917		EPDM seal

The deep-well version was designed for use in measuring ranges from 0 to 4 bar up to 0 to 10 bar with a free-hanging cable length of up to 100 m. With regard to the area of application, the version is only available with a closed process connection, and an EPR cable without pressure compensation and without a temperature probe. Another benefit is the improved moisture and vibration protection. The user must always bear in mind that a stainless-steel version is not suitable for use in media containing chlorine, such as seawater.

b Only available with EPDM seal, PE-LED cable, or submersible motor cable, EPR cable.

	(1)	_	(2)	_	(3)		(4)		(5)	_	(6)	_	(7)	-	(8)
Order code		-		-		-		-		-		-		1	
Order example	404392/000	-	454	-	405	-	659	-	20	-	15	-	020	/	007, 631

Fax: Email: Internet:

Delivery address: Mackenrodtstraße 14 36039 Fulda, Germany Postal address: 36035 Fulda, Germany Phone: +49 661 6003-0 +49 661 6003-607 mail@jumo.net www.jumo.net

JUMO Instrument Co. Ltd. JUMO House Temple Bank, Riverway Harlow, Essex, CM20 2DY, UK Phone: +44 1279 63 55 33 Fax: +44 1279 62 50 29 Email: sales@jumo.co.uk Internet: www.jumo.co.uk

JUMO Process Control, Inc. 6724 Joy Road East Syracuse, NY 13057, USA Phone: +1 315 437 5866 Fax: +1 315 437 5860 Email: info.us@jumo.net Internet: www.jumousa.com



Data Sheet 404392

Page 10/10

## **Stock versions**

Order code	Part no.
404392/000-453-405-658-20-15-010/000	00558887

## Accessories

Item	Description	Part no.
Terminal box with pressure compensation element	The terminal box is used for secure installation of the level probe ca- ble. The end of the pressure equalization hose is always protected from precipitate and condensation (IP65). The remaining distribution can be performed with a cable without a pressure equalization hose.	00061206
	The terminal case should be mounted as close as possible to the me- dium surface while still outside the medium to ensure the system is im- plemented cost-effectively and in the best possible way.	
Cable clamp	The cable clamp holds the probe in the liquid at a defined depth and provides strain relief. Use of the cable clamp ensures that the cable is not deformed in an unacceptable manner.	00753260
	The cable clamp is compatible with all JUMO level probes. The clamping range is 4.8 mm to 10 mm. The maximum tensile strength is 390 N. The cable clamp is made of UV-resistant, corrosion- free and fiberglass-reinforced polyamide. The central elongated holes are provided for optional, application-dependent fixing of the cable to prevent the clamping jaws from sliding upwards. The side elongated hole is provided for fixing additional cable length.	
Sealing screw	For closed containers or water wells with a well head, the cable should be guided through and fastened by a sealing screw.	00333329
	The sealing screw is made up of a G 1 $1/2$ " thread and is used to route the cable.	
Pressure compensation filter for cable	The pressure compensation filter is a breathable filter that ensures aeration and exhaust-air ventilation without moisture penetrating. It is fitted at the end of the special cable.	00382632